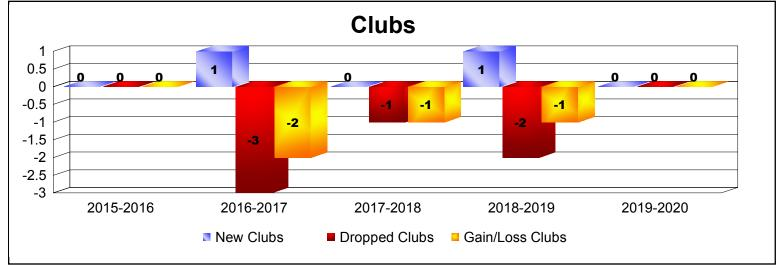
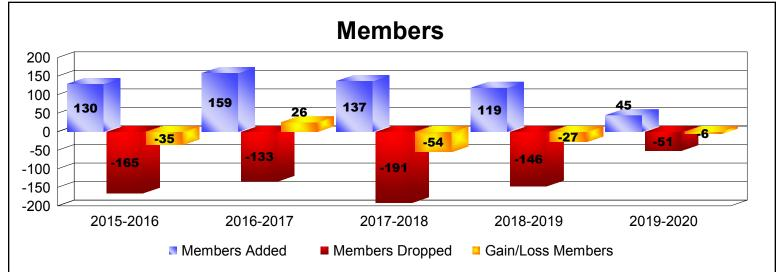
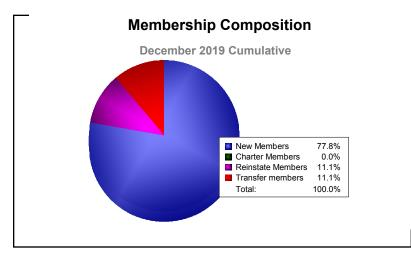
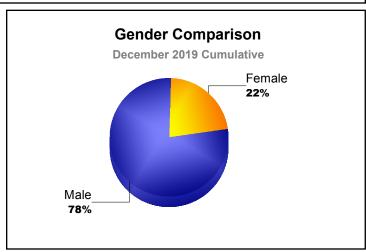
District A 1 As of December 2019 Cumulative

| Year | New Clubs | Dropped Clubs | Gain/ Loss Clubs | New Members | Charter Members | Reinstate Members | Transfer Members | Total Member Added | Total Members Dropped | Gain/ Loss Members |
|-----------|--------------|------------------|------------------------|----------------|--------------------|----------------------|---------------------|--------------------------|-----------------------------|--------------------------|
| 2015-2016 | 0 | 0 | 0 | 112 | 2 | 4 | 12 | 130 | -165 | -35 |
| 2016-2017 | 1 | -3 | -2 | 123 | 22 | 7 | 7 | 159 | -133 | 26 |
| 2017-2018 | 0 | -1 | -1 | 109 | 4 | 3 | 21 | 137 | -191 | -54 |
| 2018-2019 | 1 | -2 | -1 | 82 | 24 | 8 | 5 | 119 | -146 | -27 |
| 2019-2020 | 0 | 0 | 0 | 35 | 0 | 5 | 5 | 45 | -51 | -6 |
| Average | 0 | -1 | -1 | 92 | 10 | 5 | 10 | 118 | -137 | -19 |









MBR0065 Page 1 of 1 1/6/2020 4:35:46AM